

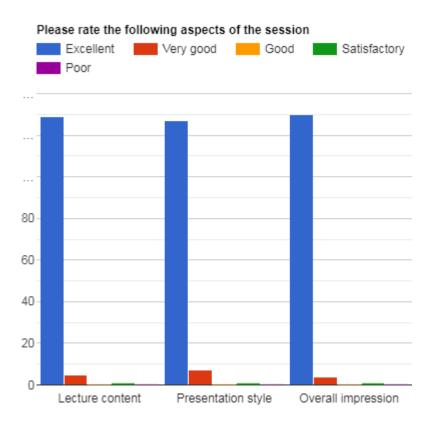
Summary Feedback

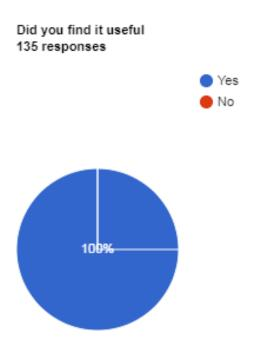
FRCR 2B Autumn 2021 Exam ST4 Teaching

Mini Basildon A to Zee Chest (Basics) (25th September 2021) Delivered By: (Thaj Rehman)

Summary Points:

- FRCR 2B Autumn 2021 Exam ST4 teaching: 4 hours teaching time
- Total Attendees: 358 from 34 Countries (Aruba, Australia, Bangladesh, Czech Republic, Dominica, Egypt, Ghana, Hong Kong, India, Indonesia, Iraq, Ireland, Kenya, Kuwait, Malaysia, Myanmar, Namibia, Nepal, Nigeria, Oman, Pakistan, Qatar, Saudi Arabia, Singapore, South Africa, Spain, Sri Lanka, Sudan, Tanzania, Turkey, UAE, UK, USA, Yemen).
- Total feedback received from 135 participants



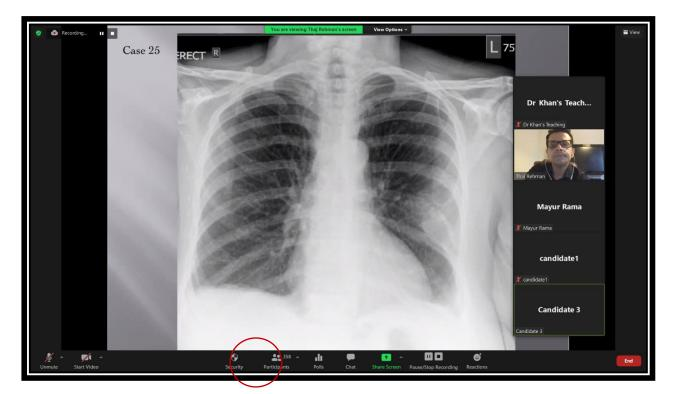


Testimonials

- Fantastic session going through CXRs in a quick fire format. Allowed us to see lots of pathology and cover a wide breadth in this session. Thank you to Dr Thaj Rahman for a great session!! (UK).
- Am blessed to be here with legends (Pakistan).
- Great and very vital chest course. I am enjoying it (UK).
- Wonderful and took chest X-ray to another level (Oman).
- Very helpful session. Chest X-rays are one of the most common and most difficult area. Thanks for conducting this session (UK).
- "Very nice effort. Thanks a lot DKT team. All of these lectures for free is a blessing" (Pakistan).
- Really nice variety of cases with summary of key points to mention in the exam setting. Really good refresher session as well" (UK).
- Great variety of cases and focusing on certain missed review areas. Also appreciate Dr. Rahman going over some knowledge slides with differentials (UK).
- Very detailed lectures, I enjoyed the references to Chapman differentials, its helped me to understand concepts that were previously unclear (Nigeria).
- Many thanks and I hope to arrange lectures like these to my colleagues and juniors in Egypt (Saudi Arabia).
- Brilliant as usual (Egypt).
- Thank you Dr Khan and Team! (UK).
- Excellent cases and useful teaching (Egypt).
- Great (Pakistan).
- Lovely (Saudi Arabia).
- Excellent presentation (Kenya).
- Very good (India).
- Awesome teaching material for exam, thank you so much (Malaysia).

- Great (Canada).
- Excellent informative session (Pakistan).
- "Excellent session. Thank you so much!" (UK).
- Nice one (Oman).
- Overall great cases and general overview of chest vivas (UK).
- Extremely useful pearls for day to day practice or exam approach (Kenya).
- Very informative (India).
- Perfect (Malaysia).
- Excellent session (Pakistan).
- Awesome (Nigeria).
- Very nice and informative (UAE).
- Very much informative (Pakistan).
- Very good discussion (Pakistan).
- Really useful session. Thank you very much (UK).
- Good teaching (UK).
- Very great session, thank you so much Dr Khan and Dr Thaj (Nigeria).
- Superb cases (Algeria).
- Thanks a lot Dr Khan and Dr Thaj (Egypt).
- Very good straight to the point session (Sri-Lanka).
- Grateful (Pakistan).
- Very helpful session (Tanzania).
- Fantastic session (Sudan).
- Good coverage (Sri-Lanka).
- Selfless service indeed (India).
- Grateful (Egypt).
- Excellent work (Pakistan).
- Everything great (Pakistan).
- Very informative elaborate session (Pakistan).
- Thank you for the effort taken (India).
- Nothing to improve, Already superb (Pakistan).
- Good explanations (UK).
- I liked presentation style (India).
- Good cases with range from basic to rare pathologies (UAE).
- All cases are excellent (Egypt).
- All aspects were valuable (Pakistan).
- I like teaching point and subject (Saudi Arabia).
- The explanation of the x-rays and exam tips is the most useful for this lecture (Malaysia).
- Most important films for the exam (UAE).
- Lots of cases start with very useful explanation (UK).
- "Systematic approach and training as rapid reporting were the most important aspects (Oman).
- very useful (UK).
- Useful and practical session (Malaysia)
- Perfect (Myanmar).
- I liked feedback by the teacher (Pakistan).
- It's very valuable (Egypt).
- Very enlightening cases (Pakistan).
- Good cases (Ireland).

- "Great session, Beautiful explanation for every case" (Pakistan).
- Very extensive range of cases (Pakistan).
- The cases are interesting and helpful (Malaysia).
- Very good cases and feedback (UK).
- Variety of cases and teaching points (UAE).
- Perfect illustrations (Saudi Arabia).
- Good cases (Pakistan).
- Very useful to go back to basics. The subsequent descriptions and examples provided were very helpful (UK).
- Good chest based teaching (UK).
- Valuable revision of chest radiology, with DDs (UK).
- Most useful (Saudi Arabia).
- Excellent teaching (Malaysia).
- The straight forward approach to pinpoint the abnormalities. Great exposures of varieties of cases (Malaysia).
- Absolutely fascinating session (India).
- Liked the comprehensive nature of the tutorial (Singapore).
- All cases were great (Egypt).
- "Variety of cases nearly cover the all aspects of chest imaging. Excellent work, thank you" (Egypt).
- We usually stay confused in chest x-rays. The session was a very good quick revision. Very good session for improving the concepts (Pakistan).
- For me, everything was perfect (Pakistan).
- All the radiographs are very informative (Malaysia).
- Great cases to learn and well explanation (Myanmar).
- Excellent chest radiology session (Egypt).
- Precision (Nigeria).
- Exam based lecture (Pakistan).



Mini Basildon A to Zee Chest (Basics)



=====XX======XX=========